ARO

Diaphragm & Piston Pumps







The heart of your Process

Ingersoll Rand / ARO offers a wide range of Fluid Technologies for today's demanding industries and applications.



www.tid-extra.hr

ARO® Diaphragm Pumps (Ex)



ARO Air operated Diaphragm Pumps are designed for general use. They can easily pump from clean, light viscosity fluids to corrosive, abrasive medium viscosity fluids and can transfer large particles without damage. Due to their pneumatic motor, they can be used in potentially explosive areas. Most of the ARO Diaphragm Pumps are ATEX certified (CE ExII 2GD X).

Highly flexible

ARO diaphragm pumps offer the ability to vary the flow outlet and discharge pressure as slow as one litre per minute up to 1040 litres per minute for our larger sizes and adjust fluid pressure up to 8.6 bars, with just using an air filter / regulator and a needle valve.

Self-priming

These pumps are self-priming up to an elevation of 8.3m (with water) and can operate dry without any damage. If the fluid outlet is closed, the pump stops; it restarts with the reopening of the fluid circuit; no pressure relief valve or bypass is necessary.

Wide range of material configurations

The ARO range of diaphragm pumps offers many material of construction compatible for the chemical industry: our metallic offering consists of aluminium, cast iron, stainless steel and Hastelloy. Our non-metallic offering consists of polypropylene, acetal and PVDF.



ARO® Diaphragm Pumps Range and Applications

Compact Pumps, 1/4" to 3/4" ports

Ideal for OEM and general industrial applications, these pumps feature big performance in a small package. Flow rates up to 56 l/min with a large range of material configurations.

EXP Series Pumps, 1" to 3" ports

ARO's PROCESS GRADE, Expert Series Pumps feature the best total cost of ownership of any diaphragm pump on the market. A favourite among process professionals with flow rates up to 1041 I/min and a large range of material configurations.

Pro Series Pumps, 1" to 3" ports

ARO's INDUSTRIAL GRADE, Pro-Series Diaphragm Pumps provide high performance and stall-free reliability with flow rates up to 897 l/min.

Specialty Application Pumps

Pumps providing the same high level of performance and satisfaction but in a design tailored for your specific application. This range includes many specific models (see details pages 8 and 9).







Productivity: Maximised flow rates + Minimised pulsation and air consumption = Maximum Performance.



Versatility: Multiple porting options available along with interface options allow you to customise this pump specifically to your OEM application.




Reliability: Lube free patented differential valve both on major air valve and SimulShift™ (pilot valve) provides reliable worry free operation – fluid on demand every time.




Environmentally Sound: Bolted construction in conjunction with a wide range of material options provides maximum chemical and leak resistance.



Serviceability: Modular construction, reduced parts count and simple to use repair kits minimise repair time and cost.





Patented ARO® Air Motor Technology

- **1** SimulShift™ Valve; avoids stall-out provides faster pump trip-over with more flow.
- 2 Unbalanced" Major Air Valve; eliminates pump stall-out, even under low air inlet pressures.
- 3 "D" Valve for optimum energy efficiency while avoiding costly air "blow-by" ceramic construction for long service life.
- Quick Dump™ Checks, eliminates pump ice-up by diverting cold, wet exhaust air away from the major air valve.

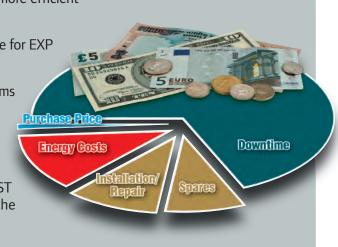
ARO® Diaphragm Pumps: the best "total cost of ownership" in the industry

Energy Efficient: ARO EXP pumps are 20% to 40% more efficient than competitive models.

Downtime Reduction: The mean time between failure for EXP is up to four-times longer than competitive pumps.

Installation/Repairs and Spare Parts: EXP diaphragms provide up to four-times the life of competitive diaphragms. EXP spares include cost-effective service kits, not the expensive full-motor replacements of some competitors.

EXP Total Value Proposition: EXP provides the BEST total cost of ownership of any diaphragm pump on the market today.

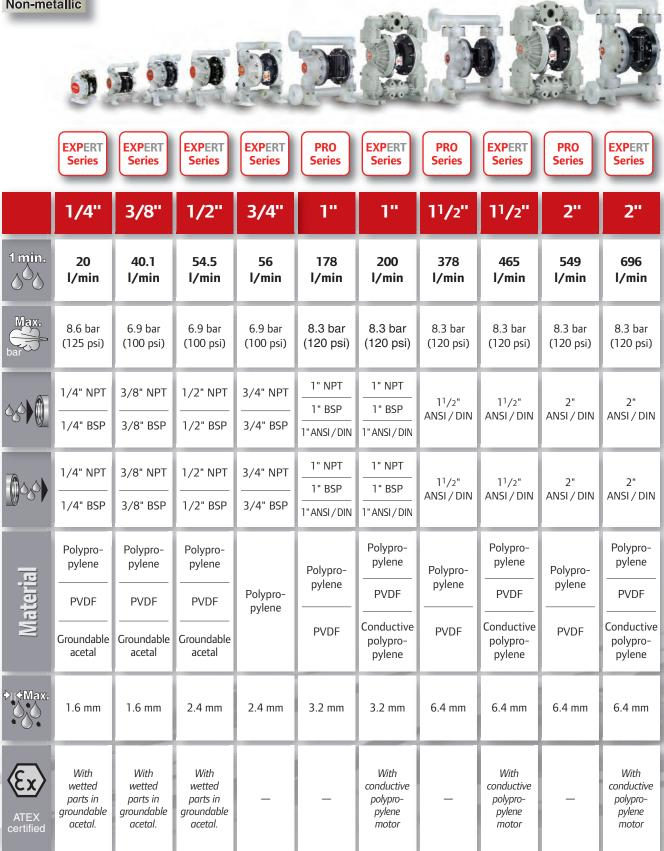




ARO® Diaphragm Pumps



Non-Metallic Models - Range and Performance









Metallic Models – Range and Performance



EXPERT Series	EXPERT Series	PRO Series	EXPERT Series	PRO Series	EXPERT Series	PRO Series	EXPERT Series	PRO Series	EXPERT Series
1/2"	3/4"	1"	1"	11/2"	11/2"	2"	2"	3"	3"
45.4 I/min	51.5 I/min	133 I/min	197 I/min	340 I/min	465 I/min	651 I/min	651 I/min	897 I/min	1041 I/min
6.9 bar (100 psi)	6.9 bar (100 psi)	8.3 bar (120 psi)	8.3 bar (120 psi)	8.3 bar (120 psi)	8.3 bar (120 psi)	8.3 bar (120 psi)	8.3 bar (120 psi)	8.3 bar (120 psi)	8.3 bar (120 psi)
1/2" NPT	3/4" NPT	1" NPT	1" NPT	1 ¹ /2" NPT	1 ¹ /2" NPT	2" NPT	2" NPT	3" NPT	3" NPT
1/2" BSP	3/4" BSP	1" BSP	1" BSP	1 ¹ /2" BSP	1 ¹ /2" BSP ————————————————————————————————————	2" BSP	2" BSP 2"ANSI/DIN	3" BSP	3" BSP
1/2" NPT	3/4" NPT	1" NPT	1" NPT	1 ¹ /2" NPT	1 ¹ /2" NPT	2" NPT	2" NPT	3" NPT	3" NPT
1/2" BSP	3/4" BSP	1" BSP	1" BSP	1 ¹ /2" BSP	1 ¹ /2" BSP ————————————————————————————————————	2" BSP	2" BSP 2"ANSI/DIN	3" BSP	3" BSP
		Aluminium	Aluminium	Aluminium	Aluminium	Aluminium	Aluminium	Aluminium	Aluminium
Aluminium		Cast iron	Cast iron	Cast iron	Cast iron	Cast iron	Cast iron	Cast iron	Cast iron
Stainless	Aluminium		Stainless steel		Stainless steel		Stainless steel		Stainless steel
steel		Stainless steel	Hastelloy	Stainless steel	Hastelloy	Stainless steel	Hastelloy	Stainless steel	Hastelloy
2.4 mm	2.4 mm	3.2 mm	3.3 mm	6.4 mm	6.4 mm	6.4 mm	6.4 mm	9.5 mm	9.5 mm
All models	All models	All models	With aluminium or stainless steel motor	All models	With aluminium or stainless steel motor	All models	With aluminium or stainless steel motor	All models	With aluminium or stainless steel motor



ARO® Diaphragm Pumps



Specialty Models – Range and Performance







Series



Pit Boss **Series**



PH Series

		Powder Sanitary Pumps Pumps			Dewatering Pumps			High Pressure Pumps						
21	1	:1		1:1		1:1		1:1		3:1	2:1	2:1	2:1	
	2"	3"	1/2"	1"	11/2"	2"	3"	11/2"	2"	3"	1"	11/2"	2"	3"
1 min.	dens	oowder sity = kg/m³	49.2 I/min	198 I/min	465 I/min	651 I/min	1041 I/min	302.8 I/min	590.5 I/min	821.3 I/min	50 I/min	238 I/min	348 I/min	605 I/min
Max.		bar) psi)	6.9 bar (100 psi)				8.3 bar (120 psi)			6.9 bar (100 psi)				
	2" NPT	3" NPT	1 ¹ , Tri-c		2" Tri-	2 ¹ /2" Tri-	3" Tri-	1 ¹ /2" BSP	2" BSP	3" BSP	1" NPT	1 ¹ /2" NPT ——— 1 ¹ /2" BSP	2" NPT 2" BSP	3" NPT
	2" BSP	3" BSP	III-C	ашр	clamp	amp clamp	ip clamp	DOP	DSP	DOP	1" BSP	1 ¹ / ₂ " ANSI DIN	2" Ansi din	3" BSP
Material	_	inium ss steel	L	FDA accepted material				Aluminium		n	Stainless steel			
♦ Max.	6.4 mm	9.5 mm	2.4 mm	3.3 mm	6.4 mm	6.5 mm	9.5 mm	12.7 mm	19.1 mm	25.4 mm	3.2 mm	6.4 mm	6.4 mm	9.5 mm
ATEX certified	All m	odels	All With aluminium or stainless steel motor				All models			All mo	odels			

PF Series DAB05 Series P Series

Flap Valve Pumps		um nps	Subme Pur	ersible nps	
1:1	1:1	1:1 1:1		-	
2"	1,	′2"	21/2"	2"	
651 I/min	45.4 I/min	54.5 I/min	757 I/min	870 I/min	
8.3 bar (120 psi)					
2" NPT 2" BSP	Sipho	n tube	Screen	ed inlet	
Cast iron Stainless steel	Alumi- nium ———— Stainless steel	Polypro- pylene	Cast iron		
51mm (semi-solids)	2.4 mm	2.4 mm	6.4 mm	6.4 mm	
With aluminium or stainless steel motor	With alumi- nium motor	-	-	-	

ARO® Diaphragm Pump Applications

Here are some examples. Other application pictures are presented on page 14.



1¹/2" diaphragm pump installed in a chemical process to transfer chloride methylene



2" stainless steel diaphragm pumps assembled with PVDF pulsation dampeners used to download hydrofluoric acid



UL approved fuel pump 1" size, used assembled on skid dedicated in the aviation to fill and unload kerosene



3" diaphragm pumps mounted on a skid to transfer clay in a ceramic manufacture



3" sanitary pump used to transfer cosmetic basis for shampoos



TiD-extra

ARO® Piston Pumps



ARO piston pumps provide industry proven dependability, economy and precision control for the delivery of a wide range of flowable materials. Whether you are moving a small amount of low viscosity fluid a few feet or a large amount of high viscosity material a longer distance, ARO has a pump to meet your application needs.

Simply reliable and safe air motor

At the heart of ARO-Force piston pumps are superior air motors, featuring our proprietary AFX technology. With only five moving parts, our air motors are truly advanced yet simple. No other air motor out there delivers the precise performance, flexibility, and simplicity of an AFX air motor.

- Minimised failure risk due to fewer moving parts
- True Link Valve™ virtually eliminates pulse profile.
- No springs to fail due to fatigue or corrosion.
- Requires no lubrication and no lubricator installation.
- Backed by a 5-year warranty.

We incorporated important features to make our AFX air motors safe (dump pressure manually, groundable / ATEX-compliant, standard muffler).

Superior performance with abrasive fluids

- Plunger rods and cylinder tubes feature the exclusive ARO ceramic ultracoating, extending service life up to twice as long.
- Chrome-plated stainless steel plungers for superior resistance to rust and corrosion.
- Eight packing options are available, including ultra-high molecular weight polyethylene (UHMW-PE), for even better material compatibility and maximum abrasion resistance.



Application Package: The right package for your application

Most applications require more than just a pump. ARO offers a wide range of transfer, extrusion, and finishing packages that not only enhance your productivity, but also simplify the ordering process. We provide you with the right configuration of air motor, piston pump, mount, follower, controls, and downstream accessories.

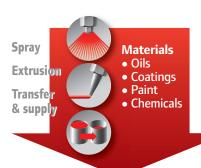


ARO® Piston Pump Types and Applications

Transfer: Involves moving a low-to-medium viscosity fluid. 2-ball and 4-ball pumps are most frequently used in transfer applications.

Extrusion: Involves using a Piston Pump to apply medium-to-high viscosity materials. Typical extrusion applications require accessories like rams and fluid regulators. Chop-Check and 2-ball pumps are used in extrusion applications.

Coating Application: Involves application of a material by either spray or dipping. Coating applications use 2-ball and 4-ball pumps.









2-ball Pumps

The most versatile pumps in the ARO line. They are capable of handling applications from simple transfer to the extrusion of low to medium viscosity materials up to 100,000 centipoise (cPs) with fluid delivery up to 68.6 l/min.



4-ball Pumps

Designed to transfer high volumes of low and medium viscosity fluids up to 12,500 cPs with fluid delivery up to 124 l/min. A common use involves circulating fluid from the original container, to the point of use, and then back.




Chop-check Pumps

The heavy-hitters of the line, ARO chop-check pumps are designed to move medium to high viscosity fluids ranging from 15,000 to more than 1,000,000 cPs, and at delivery rates up to 46.3 l/min.



container.





on walls or appropriate

structures.

TiD-extra

ARO® Piston Pumps



2-bal	l Piston Pumps					
21	1 min.	Max. bar	کر ک) ا		Material	Motor Dia.
1:1	18 l/min	0-10	Immersed	3/4"	Carbon steel	2"
2:1	8.1 l/min	4-21	1 ¹ /4" or immersed	3/4"	Carbon steel or stainless steel	2"
4:1	8 l/min	8-41	1 ¹ /4" or immersed	3/4"	Carbon steel or stainless steel	3"
9:1	10.5 l/min	0-90	1 ¹ /2" or immersed	3/4"	Carbon steel	41/4"
9:1	10.8 l/min	0-90	1 ¹ /4" NPT	3/4"	Stainless steel	41/4"
10:1	58.9 l/min	0-80	2" NPT	11/4"	Stainless steel	8"
11:1	14 l/min	25 -120	1" NPT	1"	Stainless steel	41/4"
15:1	68.6 l/min	30-90	2" NPT	11/4"	Stainless steel	10"
18:1	2.3 l/min	35 -185	¹ /2" NPT	1/4"	Stainless steel	3"
22:1	7.3 l/min	45 - 235	1" NPT	1"	Stainless steel	41/4"
23:1	14.3 l/min	45 - 240	1" NPT	1"	Stainless steel	6"
23:1	68.6 l/min	45 -140	2" NPT	11/4"	Stainless steel	12"
28:1	1.4 l/min	56 - 288	¹ /2" NPT	1/4"	Stainless steel	3"
28:1	23.7 l/min	60-230	2" NPT	1"	Stainless steel	8"
30:1	4.9 l/min	60-320	1" NPT	1"	Stainless steel	41/4"
40:1	14 l/min	80 - 340	1" NPT	1"	Stainless steel	8"
45:1	7.3 l/min	95 - 375	1" NPT	1"	Stainless steel	6"
45:1	23.7 l/min	95 - 280	2" NPT	1"	Carbon steel	10"
60:1	5.4 l/min	125 - 425	1" NPT	1"	Stainless steel	6"
65:1	23.7 l/min	135 - 400	2" NPT	1"	Carbon steel	12"







4-ball	Piston Pumps					
21	1 min.	Max. bar	∆		Material	Motor Dia.
2:1	80.6 l/min	4-21	1 ¹ /2" NPT	1"	Stainless steel	41/4"
3:1	110.8 l/min	6-31	1 ¹ /2" NPT	1"	Stainless steel	6"
4:1	80.6 l/min	8 - 45	1 ¹ /2" NPT	1"	Stainless steel	6"
5:1	124 l/min	10 - 48	1 ¹ /2" NPT	1"	Stainless steel	8"
7:1	88.8 l/min	15 - 70	1 ¹ /2" NPT	1"	Stainless steel	8"

-Check Piston Pumps					
1 min.	Max. bar	<i>ا</i> له اله		Material	Motor Dia.
12.3 l/min	0-144	Flange mount	1"	Carbon steel	41/4"
46.3 l/min	27 -130	Flange mount	1 1/2"	Carbon steel	8"
39.7 l/min	40 -155	Flange mount	1 1/2"	Carbon steel	10"
1.9 l/min	44 - 225	Follower plate or immersed	3/4"	Carbon steel or stainless steel	3"
6.9 l/min	0-254	Flange mount	1"	Carbon steel	41/4"
12.3 l/min	0-290	Flange mount	1"	Carbon steel	6"
22.7 l/min	60 - 230	Flange mount	1 1/4"	Carbon steel	8"
46.3 l/min	60 - 220	Flange mount	1 1/2"	Carbon steel	12"
2.8 l/min	0 - 450	Follower plate	1/2"	Carbon steel or stainless steel	41/4"
14.3 l/min	90 - 410	Flange mount	1"	Carbon steel	8"
22.9 l/min	90 - 270	Flange mount	1 1/4"	Carbon steel	10"
6.9 l/min	0-515	Flange mount	1"	Carbon steel	6"
5.1 l/min	0-515	Flange mount	3/4"	Carbon steel	6"
22.9 l/min	135 - 400	Flange mount	1 1/4"	Carbon steel	12"
	1 min. 12.3 l/min 46.3 l/min 39.7 l/min 1.9 l/min 6.9 l/min 12.3 l/min 22.7 l/min 46.3 l/min 2.8 l/min 14.3 l/min 22.9 l/min 6.9 l/min 5.1 l/min	1 min. 12.3 l/min 0-144 46.3 l/min 27-130 39.7 l/min 40-155 1.9 l/min 44-225 6.9 l/min 0-254 12.3 l/min 0-290 22.7 l/min 60-230 46.3 l/min 60-220 2.8 l/min 0-450 14.3 l/min 90-410 22.9 l/min 90-270 6.9 l/min 0-515 5.1 l/min 0-515	1 min. 12.3 l/min	1 min. 12.3 l/min 0-144 Flange mount 1" 46.3 l/min 27-130 Flange mount 11/2" 39.7 l/min 40-155 Flange mount 11/2" 1.9 l/min 44-225 Follower plate or immersed o	12.3 l/min 0-144 Flange mount 1" Carbon steel 46.3 l/min 27-130 Flange mount 11/2" Carbon steel 39.7 l/min 40-155 Flange mount 11/2" Carbon steel 1.9 l/min 44-225 Follower plate or immersed or stainless steel 6.9 l/min 0-254 Flange mount 1" Carbon steel 12.3 l/min 0-290 Flange mount 1" Carbon steel 22.7 l/min 60-230 Flange mount 11/4" Carbon steel 46.3 l/min 60-220 Flange mount 11/2" Carbon steel 2.8 l/min 0-450 Follower plate 1/2" Carbon steel 14.3 l/min 90-410 Flange mount 1" Carbon steel 22.9 l/min 90-270 Flange mount 11/4" Carbon steel 6.9 l/min 0-515 Flange mount 11/4" Carbon steel



Overview of ARO® Pump Applications

Diaphragm Pumps Applications



1/2" diaphragm pumps assembled in an ink formulation system



1/2" diaphragm pumps installed in a colouring process



1 ¹/2" aluminium diaphragm pumps installed to feed a chemical reactor



3" stainless steel diaphragm pumps installed on a bulk transfer process

Piston Pumps Applications



2-ball piston pumps 4:1 ratio, used in a painting process manufacturing



2-ball piston pumps, 11:1 ratio, used in a painting circulating system



2-ball piston pump 9:1 ratio, used in a customised lubrication process



Large extrusion piston pumps, 13:1 ratio, installed on an offset ink formulation system process



Extrusion pumps 23:1 ratio, used in a multi component skids to transfer silicon



4-ball piston pumps, 4:1 ratio, installed on a paint formulation process



Visit us online

- List of Ingersoll Rand Specialists worldwide Allows to contact easily a local Distributor.
- Easy access to operator's manuals and product data

Users can now search with complete or partial model numbers, gaining access to documents in multiple languages.

- Pump selection software
 Allows you to identify the best pump for your application.
- Competitive model crossover
 Visitors can easily and quickly crossover competitive units to ARO models.
- Productivity Park
 An interactive 3D tour of markets and industries where Ingersoll Rand Fluid products are utilised.
- ingersollrandproducts.com
- arohotline@irco.com
- + 33 1 75 73 20 00
- You youtube.com/aropumps

Many of the Ingersoll Rand / ARO products feature patented, market-leading energy efficient designs. This is just one of the ways we help our customers minimise their impact on the environment.





Ingersoll Rand (NYSE:IR) advances the quality of life by creating comfortable, sustainable and efficient environments. Our people and our family of brands—including Club Car®, Ingersoll Rand®, Thermo King® and Trane®—work together to enhance the quality and comfort of air in homes and buildings; transport and protect food and perishables; and increase industrial productivity and efficiency. We are a global business committed to a world of sustainable progress and enduring results.









ingersollrandproducts.com

We are committed to using environmentally conscious print practices.

Nothing contained on these pages is intended to extend any warranty or representation, expressed or implied, regarding the product described herein. Any such warranties or other terms and conditions of sale of product shall be in accordance with Ingersoll Rand's standard terms and conditions of sale for such products, which are available upon request. Product improvement is a continuing goal at Ingersoll Rand. Designs and specifications are subject to change without notice or obligation.